

#### PRODUCT DATA SHEET

# MicroStrain 3DM-CV7 Series

# Tactical Grade Embeddable INS, IMU/AHRS, and IMU/VRU

#### MICROSTRAIN 3DM-CV7 SERIES SPECIFICATIONS

The 3DM-CV7 offers tactical grade inertial performance in the smallest and lightest OEM package yet. Each 3DM-CV7 is individually calibrated and features an Adaptive Extended Kalman Filter for optimal performance over a wide range of operating conditions.

All models in the 3DM-CV7 series feature cutting-edge orientation algorithms, advanced internal time management, and a flexible event triggering system. The INS model adds external position, velocity, and heading inputs as well as NMEA compatibility. With an unparalleled array of advanced features, the 3DM-CV7 sets the benchmark for value and performance in its category.

	AR	AHRS	INS
1.5°/h Gyro Bias Instability	•	•	•
Low Latency	•	•	•
Superior Vibration Rejection	•	•	•
Adjustable Sampling Rates Up to 1 KHz	•	•	•
External Clock Synchronization	•	•	•
Adaptive Extended Kalman Filter	•	•	•
Custom Event Trigger System	•	•	•
Integrated Magnetometer		•	•
External Position and Velocity Inputs			•
Industry-Standard NMEA Input Over AUX Port			•
Defense-Ready: Accepts Encrypted GNSS Receivers			•
Filter Body Frame Constraints			•
Body Velocity Inputs and Outputs			•





phone +1 802 862 6629 microstrainsales@hbkworld.com www.microstrain.com

# **System Performance**

Attitude and Heading (-AR, -AHRS)	
Roll, Pitch (static)	0.25°
Roll, Pitch (dynamic) [1]	0.5°
Heading (static, AHRS only) [2]	0.5°
Heading (dynamic, AHRS only) [2]	2°

INS Accuracy [4]	
Position	External GNSS-dependent
Velocity	External GNSS-dependent
Roll, Pitch	TBD
Heading	TBD or External GNSS- dependent

# IMU

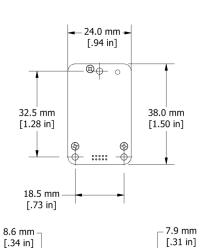
	Accelerometer	Gyroscope	Magnetometer	Barometer
Range	± 4g, 8g, 16g	± 250 °/s, 500 °/s, 1000 °/s	±8 Gauss	260 to 1260 mbar
Random Walk	30 μg/√Hz	0.14 °/√h	-	-
Bias Instability	18 µg	1.5 °/h	-	-
Noise Density	30 μg/√Hz	8.5 °/h/√Hz	-	-
Turn-on to Turn-on Bias [4]	40 μg	0.004 °/s	-	-
Bias Error Over Temperature	0.75 mg	0.03 °/s	-	-
Scale Factor Error Over Temperature	600 PPM	1000 PPM	-	-

#### Interface

Connector	Samtec FTS-105 (2x5)
Communications Interface	UART (TTL), USB
Output Data Rate (IMU and EKF)	1 to 1000 Hz
1/0	4x GPIO
GPIO Functions	Event triggering, PPS Input/Output
Protocols	MIP, NMEA [4]
Aiding Sensors	External Heading, Position [4], Velocity [4]

# **Physical and Electrical**

Weight	8.3g
Size	38 mm x 24 mm x 8.6 mm
Power Consumption	230 mW (Typical), 280 mW (Max)
Operating Voltage	3.2 to 5.2 VDC
GPIO Voltage	3V (5V tolerant)
Operating Temperature	-40°C to 85°C
MTBF	2,002,026 hours (Telecordia Method, GM/35C)



ШЩ

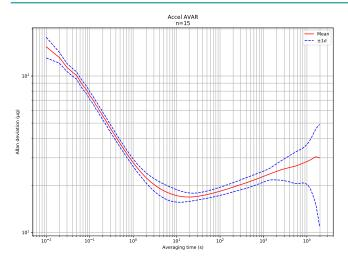
# **Product Variants**

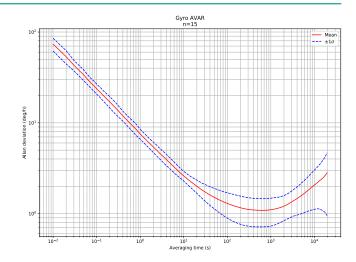
Name	Part Number	Description
3DM-GV7-INS	6291-9960	Inertial Navigation System
3DM-GV7-AHRS	6286-9960	Attitude and Magnetometer-Aided Heading
3DM-GV7-AR	6287-9960	Attitude and Relative Heading

- [1] Automotive conditions, vehicle dynamics
- dependent

  [2] Magnetic heading, with valid declination, magnetic environment, and hard/soft iron calibration
- [3] Bias repeatability, <24 hours [4] INS model only

#### MICROSTRAIN 3DM-CV7 SERIES ALLAN VARIANCE (AVAR)





#### **MICROSTRAIN 3DM-CV7 SERIES KEY FEATURES**

# **External Clock Synchronization**

 Tighter synchronization with external sensors like LiDAR or cameras to improve state estimation

# **Tactical Grade Gyro**

 Improved position accuracy during dead reckoning

# **Custom Event Trigger System**

 Simplifies configuration of context-based events and frees up CPU on vehicle main board

# User-Adjustable Gyro & Accel Range

Range flexibility enables improved noise performance

# **Low Latency**

 Reduces navigation errors from clock drift when combining with external aiding sensors

# **Adjustable Sampling Rates**

• Faster response to vehicle dynamics

# **Calibrated Over Full Temperature Range**

 Consistent and reliable performance over entire temperature range

Auto-Adaptive EKF		
Adaptive Extended Kalman Filter (EKF)	More reliable than pre-configured vehicle dynamics model. Rejects the unexpected and auto-adapts its error model to dynamics in real-time	
EKF for Orientation Estimation (-AR, -AHRS)		
Adaptive Extended Kalman Filter (EKF)	Reduces attitude error due to linear acceleration	
IMU Bias Error Tracking	Improves performance over traditional complementary filters	
Integrated Magnetometer	Allows for absolute heading tracking (-AHRS and -INS only)	
EKF for Position, Velocity, Attitude Estimation (-INS)		
External Position, Velocity, Heading Inputs	Improves position, velocity, attitude (PVA) estimate of standalone GNSS receiver	
Industry-Standard NMEA Input Over AUX Port	Simplifies GNSS input by providing configurable AUX port on any of the 4 GPIO ports	
Defense-Ready: Accepts Encrypted GNSS Receivers (SAASM or MCode)	Improves reliability of Position, Navigation, and Timing (PNT) solution during jamming and spoofing events	
Filter Body Frame Constraints	Improves position accuracy for known dynamics	
Vehicle Frame Velocity I/O	Allows users to input measurements in a non-global frame, enabling sensors like radar and vision as aiding sources (with preprocessing)	

# **Designed for High Volume Production**

 Aluminum mounting frame eliminates board stress, thermal shock, and alignment errors seen in surface mount devices for repeatable higher accuracy performance.

#### **Actively Maintained Software**

 Engineers actively supporting software products ensures features are available, and can assist in integration with your application's nav stack.

# SensorConnect\*

SensorConnect is PC software for sensor configuration and data collection. Configure inertial parameters, device settings, data channels, and sample rates.

Visualize massive amounts of data instantly using built-in intelligent data collection and graphing algorithms. Create immersive dashboards with rich data visualization.

#### MSCL™ API and MIP SDK

The MicroStrain Communication Library (MSCL) is our open-sourced API that simplifies writing code to interact with our sensors. MIP SDK is a lightweight C/C++ library for interacting with MicroStrain G and C-series products via baremetal and resource constrained microcontrollers.

Both APIs are readily available and fully-documented on GitHub, featuring valuable tools such as full documentation, example code, and a quick start guide.

# **:::**ROS

MicroStrain offers an open source, license-free (MIT License) series of actively supported drivers specifically designed and tested for Robot Operating System (ROS) and ROS2.

Use ROS for building and simulating robotics applications, unmanned ground vehicles (UGVs) and simultaneous localization and mapping (SLAM).

# **Backward Compatibility**

 MicroStrain Inertial Packet (MIP) protocol enables simple upgrades from other MicroStrain devices.

# **Complimentary Support**


 Support and Application Engineers provide product integration guidance to provide a smooth test and integration experience.











MicroStrain by HBK 459 Hurricane Lane Williston, VT 05495 - USA